ALICE IN CATAHOULA PARISH

2021 Point-in-Time Data



Population: 9,117 • **Number of Households:** 3,055 (-9% change from 2019)

Median Household Income: \$42,232 (state average: \$52,087) Labor Force Participation Rate: 41.8% (state average: 58.5%)

ALICE Households: 29% (state average: 32%) • Households in Poverty: 24% (state average: 19%)

Financial Hardship Changes Over Time

ALICE is an acronym for Asset Limited, Income Constrained, Employed — households that earn more than the Federal Poverty Level, but less than the basic cost of living for the parish (the ALICE Threshold). Households below the ALICE Threshold — ALICE households plus those in poverty — can't afford the essentials.

As circumstances change, households may find themselves below or above the ALICE Threshold at different times. While the COVID-19 pandemic brought employment shifts, health struggles, and school/business closures in 2021, it also spurred unprecedented public assistance through pandemic relief measures. In 2019, 1,831 households in Catahoula Parish were below the ALICE Threshold; in 2021 this number changed to 1,624, (a -11% change).

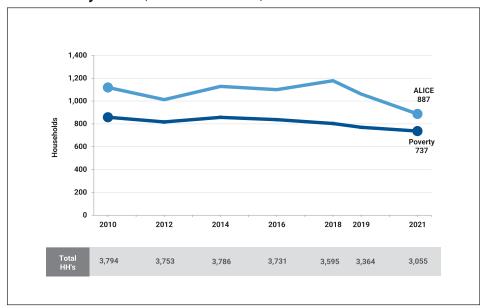
The Cost of Basics Outpaces Wages

The Household Survival Budget reflects the minimum cost to live and work in the modern economy and includes housing, child care, food, transportation, health care, a smartphone plan, and taxes. It does not include savings for emergencies or future goals like college or retirement. The Household Survival Budget is calculated at the parish level and varies by household composition, as costs can vary greatly depending on location and household needs.

In 2021, household costs in Catahoula Parish were well above the Federal Poverty Level of \$12,880 for a single adult and \$26,500 for a family of four.

To see costs for different household compositions in Catahoula Parish, visit UnitedForALICE.org/Household-Budgets/Louisiana

Households by Income, Catahoula Parish, 2010-2021



Note: See an interactive version of this data at <u>UnitedForALICE.org/Louisiana</u> Sources: ALICE Threshold, 2010–2021; American Community Survey, 2010–2021

Household Survival Budget, Catahoula Parish, 2021			
	SINGLE ADULT	2 ADULTS, 2 IN Child Care	
Monthly Costs and Credits			
Housing – Rent	\$428	\$433	
Housing – Utilities	\$154	\$292	
Child Care	-	\$1,421	
Food	\$383	\$1,044	
Transportation	\$363	\$839	
Health Care	\$232	\$893	
Technology	\$75	\$110	
Miscellaneous	\$164	\$503	
Tax Payments	\$262	\$987	
Tax Credits	\$0	-\$1,333	
Monthly Total	\$2,061	\$5,189	
ANNUAL TOTAL	\$24,732	\$62,268	
Hourly Wage*	\$12.37	\$31.13	

^{*}Wage working full-time required to support this budget

For ALICE Survival Budget sources, visit UnitedForALICE.org/Methodology

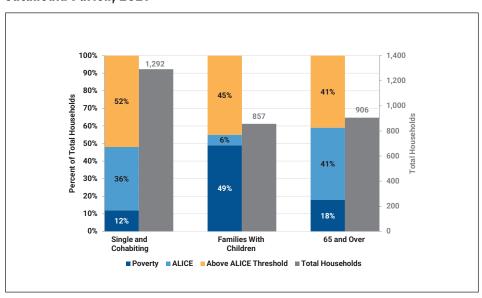
Financial Hardship is Not Evenly Distributed

Groups with the largest number of households below the ALICE Threshold tend to also be the largest demographic groups. However, when looking at the percentage of each group that is below the ALICE Threshold, some groups are more likely to be ALICE than others.

By addressing the disparities in financial hardship by parish demographics, community members can move toward more equitable solutions.

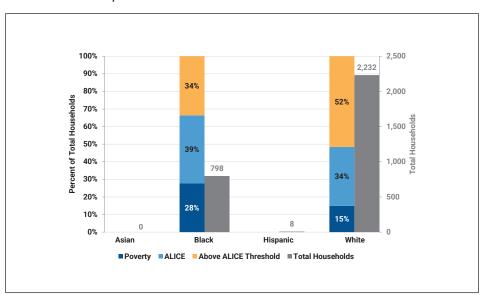
Visit <u>UnitedForALICE.org/Louisiana</u> to view more national, state, and parish data.

Household Financial Status by Household Type, Catahoula Parish, 2021



Source: ALICE Threshold, 2021; American Community Survey, 2021

Household Financial Status by Race/Ethnicity, Catahoula Parish, 2021



Note: All racial categories are for one race alone. Race and ethnicity are overlapping categories; the Asian and Black groups may include Hispanic households. The White group includes only White, non-Hispanic households. The Hispanic group may include households of any race.

Source: ALICE Threshold, 2021; American Community Survey, 2021

Catahoula Parish, 2021			
Town	Total Households	% ALICE & Poverty	
Harrisonburg	141	65%	
Jonesville	627	52%	
Sicily Island	168	77%	
Wallace Ridge	346	36%	

Note: Municipal-level data on this page is 1 or 5-year averages for Incorporated Places. Totals will not match parish-level numbers because some places cross parish borders, data is not available for the smallest places, and parish-level data is often 1-year estimates.

ALICE REPORT, 2023 CATAHOULA PARISH, LOUISIANA