ALICE IN JEFFERSON PARISH

2014 Point-in-Time Data

Population: 435,716 | **Number of Households:** 169,033 **Median Household Income:** \$46,961 (state average: \$44,555)

Unemployment Rate: 5.8% (state average: 7.5%)

ALICE Households: 24% (state average: 22%); Poverty Households: 15% (state average: 19%)

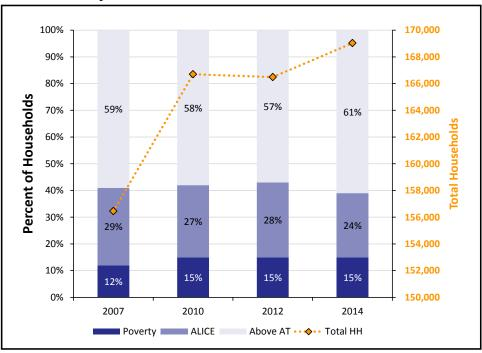
How many households are struggling?

ALICE is an acronym for Asset Limited, Income Constrained, Employed – households that earn more than the Federal Poverty Level, but less than the basic cost of living for the parish (the ALICE Threshold, or AT). Combined, the number of poverty and ALICE households equals the total population struggling to afford basic needs. The number of households below the ALICE Threshold changes over time; households move in and out of poverty and ALICE as circumstances improve or worsen. The Great Recession, from 2007 to 2010, caused hardship for many families. Conditions started to improve between 2010 and 2014 for some, but not for all.

What does it cost to afford the basic necessities?

The bare-minimum Household Survival Budget does not include any savings, leaving a household vulnerable to unexpected expenses. ALICE households typically earn above the Federal Poverty Level of \$11,670 for a single adult and \$23,850 for a family of four, but less than the Household Survival Budget.

Households by Income, 2007 to 2014



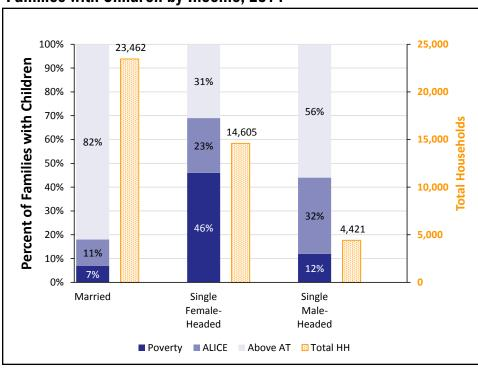
Household Survival Budget, Jefferson Parish 2 ADULTS, 1 INFANT, SINGLE ADULT 1 PRESCHOOLER **Monthly Costs** Housing \$646 \$948 **Child Care** \$-\$949 Food \$182 \$550 **Transportation** \$340 \$679 **Health Care** \$122 \$486 Miscellaneous \$142 \$399 **Taxes** \$135 \$381 **Monthly Total** \$1,567 \$4,392 **ANNUAL TOTAL** \$18,804 \$52,704 \$26.35 Hourly Wage \$9.40

Sources: 2014 Point-in-Time Data: American Community Survey. ALICE Demographics: American Community Survey; the ALICE Threshold. Budget: U.S. Department of Housing and Urban Development (HUD); U.S. Department of Agriculture (USDA); Bureau of Labor Statistics (BLS); Internal Revenue Service (IRS); Louisiana Department of Revenue; Louisiana Department of Education.

How many families with children are struggling?

Children add significant expense to a family budget, so it is not surprising that many Jefferson Parish families with children live below the ALICE Threshold. Though more Jefferson Parish families are headed by married parents, those families with a single parent are more likely to have income below the ALICE Threshold.

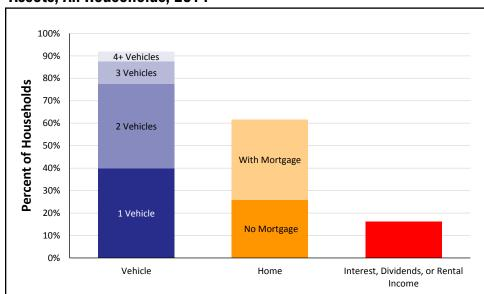
Families with Children by Income, 2014



What assets do households have?

Ownership of assets can contribute to stability of households. Yet few families in Jefferson Parish own liquid assets, such as a savings account, 401(k) plan, or rental income, that are readily available to cover emergency expenses. Vehicles, the most common asset, depreciate over time. Homeownership, the next most common asset, can build wealth, but is not a liquid asset.

Assets, All Households, 2014



% ALICE Town **Total HH** Poverty Avondale 1,765 58% 48% Barataria 452 **Bridge City** 2,426 56% Elmwood 2 681 25% 32% Estelle 5,130 **Grand Isle** 387 41% Gretna 6,844 53% Harahan 3.927 Harvey 7,788 48% Jean Lafitte 683 35% Jefferson 5,137 45% 25.553 36% Kenner Lafitte 448 45% Marrero 12,191 56% Metairie 59,799 37% River Ridge 5,774 29% 8,475 43% Terrytown Timberlane 3,492 35% Waggaman 3,431 51% Westwego 3,770 53% 3,671 35% Woodmere

Jefferson Parish, 2014

Note: Municipal-level data on this page is for Places, which include Census Designated Places (CDP). These are overlapping geographies so totals will not match parish-level data. Municipal-level data often relies on 5-year averages and is not available for the smallest towns that do not report income.